

# **ABV Series 2-way & 3-way Ball Valves**

Superior Sealing • Extended Service Life • Reduced Fugitive Emissions



### Index

Hoke ABV Series Ball Valves	3
Dyna-Pak® Stem Packing System	4
2-Way Ball Valves Material of Construction	5
2-Way Ball Valves Specifications and Dimensions	6
3-Way Ball Valves Material of Construction	7
3-Way Ball Valves Specifications and Dimensions	8
Air Actuators 2-Way	9
Air Actuators 3-Way	10
How To Order Custom Options	11





#### **FOR YOUR SAFETY**

It is solely the responsibility of the system designer and user to select products suitable for their specific application requirements and to ensure proper installation, operation, and maintenance of these products. When selecting products, the total system design must be considered to ensure safe, trouble-free performance. Material compatibility, product ratings and application details should be considered in the selection. Improper selection or use of products described herein can cause personal injury or property damage. Contact your authorized HOKE® sales and service representative for information about additional sizes and special alloys.

#### **SAFETY WARNING**

HOKE® products are designed for installation only by professional suitably qualified licensed system installers experienced in the applications and environments for which the products are intended. These products are intended for integration into a system. Where these products are to be used with flammable or hazardous media, precautions must be taken by the system designer and installer to ensure the safety of persons and property. Flammable or hazardous media pose risks associated with fire or explosion, as well as burning, poisoning or other injury or death to persons and/or destruction of property. The system designer and installer must provide for the capture and control of such substances from any vents in the product(s). The system installer must not permit any leakage or uncontrolled escape of hazardous or flammable substances. The system operator must be trained to follow appropriate precautions and must inspect and maintain the system and its components including the product(s) and at regular intervals in accordance with timescales recommended by the supplier to prevent unacceptable wear or failure.



#### **HOKE® ABV SERIES BALL VALVE**

For demanding process applications, that handle corrosive and hazardous media, the Hoke ABV series offers extended service life, reduced fugitive emissions, and superior sealing, in a compact body.



#### **DESIGN FEATURES**

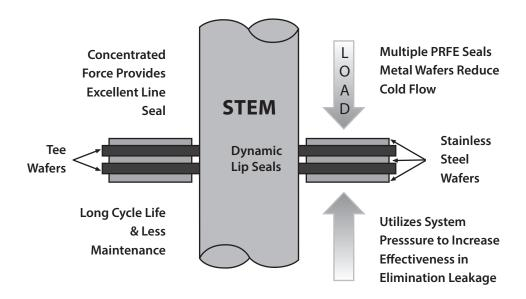
- Integral / GYROLOK® tube connections
- Female & Male NPT connections
- Sizes 1/8", 1/4", 3/8", 1/2", 6mm, 8mm, 10mm, 12mm
- Working pressures up to 3,000 psi
- Maximum operating temperature 302°F (150°C)
- Minimum operating temperature -65°F (-54°C)
- · Dyna-Pak stem packing
- Floating ball for positive shut-off
- ISO 15848-1 Fugitive Emissions certified
- API 598 / MSS SP-99 Tested

#### **TYPICAL APPLICATIONS**

- Analyzer sample conditioning systems
- Controls & instrumentation isolation and venting
- Measurement and regulating equipment
- Hydraulic applications







Dyna-Pak® provides superior sealing performance while reducing maintenance costs. Consisting of alternate wafers of TFE and metal spacers, stem leakage is virtually eliminated while the problems associated with TFE cold flow are minimized.

As the packing nut is tightened, metal spacers squeeze the TFE wafers, driving the TFE into the stem. At the stem, forces are concentrated and the TFE wafers provide multiple line seals. In addition to squeezing the TFE wafers, the metal spacers help contain the TFE and drastically reduce its ability to creep.

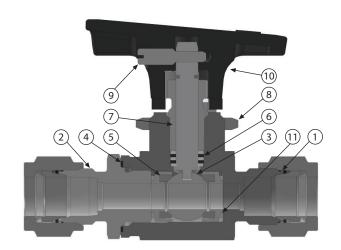
#### Dyna-Pak® packing has the ability to:

- Utilize system pressure to increase effectiveness in eliminating leakage.
- Provide reduced operating torque.
- Help eliminate fugitive emissions.
- Reduce the need for frequent packing adjustments.
- Operate in temperatures from  $-65^{\circ}$  to  $+450^{\circ}$  F ( $-54^{\circ}$  to  $+232^{\circ}$  C).



### **MATERIAL OF CONSTRUCTION**

2-Way Materials of Construction and Operating Specifications



MATE	MATERIALS OF CONSTRUCTION						
ITEM	DESCRIPTION	MATERIAL					
1	Body	ASTM A 182 Type 316					
2	End Fitting Assembly	ASTM A 479 Type 316					
3	Ball	ASTM A 479/493 Type 316					
4	Body Seal	FKM					
5	Seat	PCTFE					
6	Stem Packing	PTFE					
7	Stem	ASTM A 479 Type 316					
8	Panel Nut	ASTM A 479 Type 316					
9	Handle Pin	ASTM A 479 Type 316					
10	Oval Handle	Nylon ASTM D4066					
11	Seat Washers	FKM					

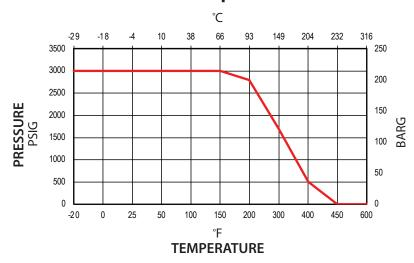
### Flow Diagram 2-way Valve

Straight Pattern valve





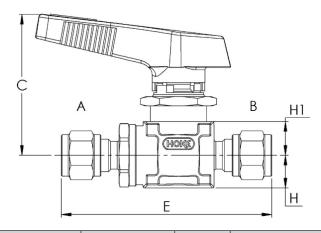
### **Pressure vs Temperature Curve**



TECHNICAL DATA					
Max. Operation Pressure	3000 PSI	207 BAR			
Max. Operating Temp	302 °F	150 °C			
Min. Operating Temp	-65 °F	-54 °C			



### **SPECIFICATIONS & DIMENSIONS**

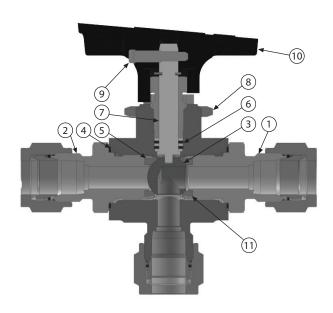


Simplified Part Number	End Connection	Orifice	cv		Dime:	nsions s (mm)		Weights	
Part Number		Inches (mm)		С	E	Н	H1	Pounds (kg)	
ABV22G4	1/4" Gyrolok	0.093 (2.4)	0.23		2.43 (61.7)			0.22 (0.09)	
ABV22M4	1/4" MNPT		0.4		2.03 (51.5)			0.24 (0.11)	
ABV22F4	1/4" FNPT		0.4		1.90 (48.3)			0.23 (10.43)	
ABV22G6MM	6MM Gyrolok	0.125	0.4	1.45 (36.9)	2.42 (61.5)	0.41 (10.3)	0.37 (9.3)	0.25 (0.11)	
ABV22M2	1/8" MNPT	(3.2)	0.4		1.69 (42.8)			0.20 (0.09)	
ABV22F2	1/8" FNPT		0.4		1.72 (43.7)			0.24 (0.11)	
ABV22G2	1/8" Gyrolok		0.4		2.32 (58.8)			0.23 (0.10)	
ABV24G4	1/4 " Gyrolok	0.187 (4.7)	0.8		2.79 (70.8)			0.31 (0.14)	
ABV24F4	1/4" FNPT		1.4			2.25 (57.2)			0.38 (0.17)
ABV24F6	3/8" FNPT		1.4		2.38 (60.4)			0.36 (0.16)	
ABV24G10MM	10 MM Gyrolok		1.4	1.87	2.86 (72.7)	0.43	0.45	0.40 (0.18)	
ABV24G12MM	12 MM Gyrolok	0.250 (6.4)	1.4	(47.5)	3.14 (79.7)	(10.9)	(11.4)	0.49 (0.22)	
ABV24G6	3/8" Gyrolok			1.4		2.90 (73.5)			0.38 (0.17)
ABV24G8	1/2" Gyrolok		1.4		3.20 (81.2)			0.49 (0.22)	
ABV24M4	1/4" MNPT		1.4		2.38 (60.4)			0.32 (0.15)	
ABV26G6	3/8" Gyrolok	0.282 (7.2)	1.4		3.92 (99.5)			1.34 (0.61)	
ABV26F6	3/8" FNPT		3.4		3.21 (81.6)			1.54 (0.70)	
ABV26F8	1/2" FNPT	0.375 (9.5)	3.4	2.19	3.40 (86.3)	0.77	0.77	1.54 (0.70)	
ABV26G8	1/2" Gyrolok		3.4	(55.7)	4.11 (104.4)	(19.5)	(19.6)	1.42 (0.64)	
ABV26G10MM	10MM Gyrolok	0.316 (8.0)	2.45		3.88 (98.6)			1.36 (0.62)	
ABV26G12MM	12MM Gyrolok	0.375 (9.5)	3.4		4.06 (103.0)			1.43 (0.65)	



### **MATERIAL OF CONSTRUCTION**

3-Way Materials of Construction and Operating Specifications

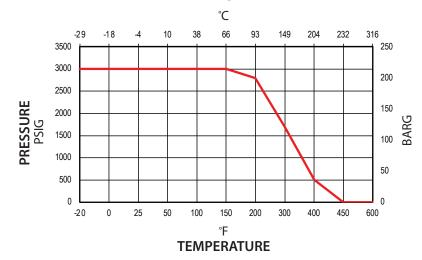


MATERIALS OF CONSTRUCTION						
ITEM	DESCRIPTION	MATERIAL				
1	Body	ASTM A 182 Type 316				
2	End Fitting Assembly	ASTM A 479 Type 316				
3	Ball	ASTM A 479/493 Type 316				
4	Body Seal	FKM				
5	Seat	PCTFE				
6	Stem Packing	PTFE				
7	Stem	ASTM A 479 Type 316				
8	Panel Nut	ASTM A 479 Type 316				
9	Handle Pin	ASTM A 479 Type 316				
10	Oval Handle	Nylon ASTM D4066				
11	Seat Washers	FKM				

### Flow Diagram 3-way Valve



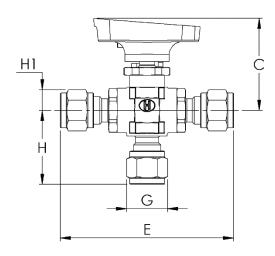
### **Pressure vs Temperature Curve**



TECHNICAL DATA					
Max. Operation Pressure	3000 PSI	207 BAR			
Max. Operating Temp	302 °F	150 °C			
Min. Operating Temp	-65 °F	-54 ℃			

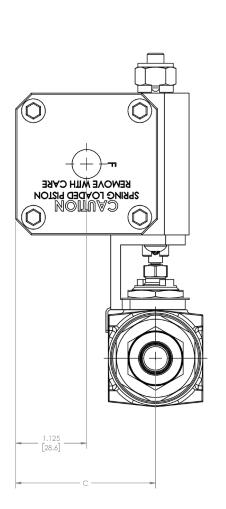


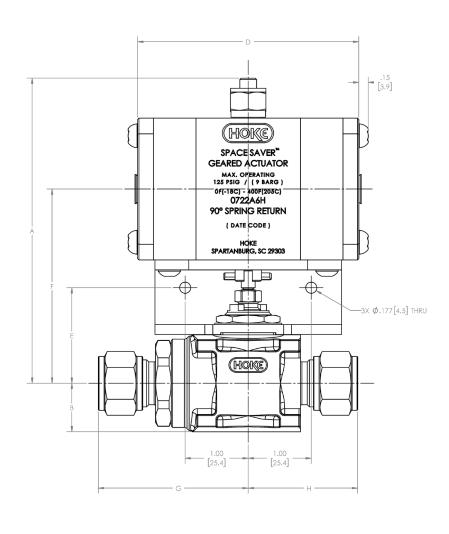
### **SPECIFICATIONS & DIMENSIONS**



Simplified Part Number	End Connection	Orifice Inches (mm)	cv			imensio			Weights Pounds (kg)
Part Number		inches (mm)		С	E	Н	H1	G	Pounds (kg)
ABV42G2	1/8" GYROLOK	0.093 (2.4)	0.15		1.97 (50.1)	1.09 (27.7)	0.25 (6.4)	0.51 (12.8)	0.28 (0.13)
ABV42G4	1/4" GYROLOK		0.3		2.74 (69.5)	1.17 (29.6)	0.33	0.62 (16.5)	0.28 (0.13)
ABV42G6MM	6 MM GYROLOK		0.3	1.45 - (36.9)	2.73 (69.3)	1.16 (29.5)	(8.3)	0.62 (16.5)	0.32 (0.15)
ABV42F2	1/8" FNPT	0.125 (3.2)	0.3	(30.9)	1.97	0.77			0.28 (0-13)
ABV42M2	1/8" MNPT		0.3		(50.1)	(19.4)	0.34 (8.7)		0.24 (0.11)
ABV42M4	1/4" MNPT		0.3		2.33 (59.3)	0.95 (24.0)			0.30 (0.14)
ABV44G4	1/4" GYROLOK	0.187	0.8		3.26 (82.8)	1.32 (33.4)	0.65 (16.5)	0.65 (16.6)	0.61 (0.28)
ABV44G6MM	6MM GYROLOK	(4.7)	0.8		3.25 (82.6)	1.31 (33.3)	0.33 (8.3)	0.66 (16.7)	0.66 (0.30)
ABV44G6	3/8" GYROLOK		1.4		3.37 (85.5)	1.33 (33.8)	0.40 (10.1)	0.80 (20.2)	0.69 (0.31)
ABV44G8	1/2" GYROLOK		1.4	1.76	3.55 (90.1)	1.44 (36.6)	0.50 (12.8)	1.01 (25.6)	0.81 (0.37)
ABV44G10MM	10MM GYROLOK	0.250	1.4	(44.6)	3.34 (84.7)	1.32 (33.4)	0.44 (11.1)	0.87 (22.0)	0.73 (0.33)
ABV44G12MM	12MM GYROLOK	(6.4)	1.4		3.50 (88.6)	1.41 (35.9)	0.50 (12.8)	1.01 (25.7)	0.83 (0.38)
ABV44F4	1/4" FNPT		1.4		2.61 (66.2)	0.99 (25.1)	0.41		0.69 (0.31)
ABV44M4	1/4" MNPT		1.4		2.86 (72.5)	1.09 (27.7)	(10.3)		0.61 (0.28)
ABV45G6	3/8" GYROLOK	0.282 (7.2)	1.12		3.45 (87.5)	1.40 (35.6)	0.40 (10.1)	0.79 (20.2)	0.73 (0.33)
ABV45G8	1/2" GYROLOK		2.45		3.75 (95.2)	1.51 (38.4)	0.51 (12.8)	1.01 (25.7)	0.87 (0.39)
ABV45G10MM	10MM GYROLOK		2.45	1.85	3.36 (85.2)	1.35 (34.2)	0.44 (11.1)	0.87 (22.0)	0.76 (0.34)
ABV45G12MM	12MM GYROLOK	0.316 (8.0)	2.45	(21.5)	3.63 (92.2)	1.48 (37.7)	0.51 (12.8)	1.01 (25.7)	0.87 (0.39)
ABV45M8	1/2" MNPT		2.45		3.32 (84.4)	1.26 (32.0)	0.49 (12.3)		0.84 (0.38)
ABV45F6	3/8" FNPT		2.45		2.78 (70.7)	1.06 (26.9)	0.49 (12.3)		0.73 (0.33)

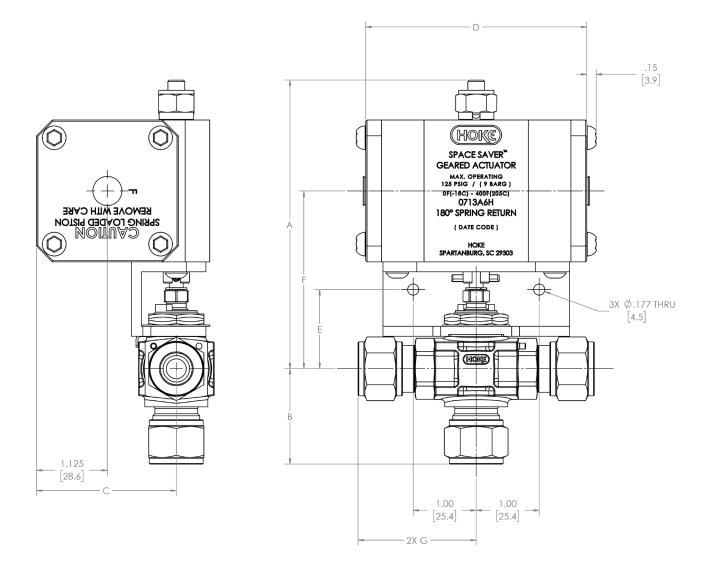






	Air Actuators							
	BALL ORIFICE Inches (mm)	Mounting Kit	Handle	Mounting Nut	Space Saver 90° Spring Return	Space Saver 90° Double Acting	Space Saver 180° Spring Return	Space Saver 180° Double Acting
	0.125 (3.2)	0700K21	97346-030	99551-103	0722A6L/H	0760A6L/H	-	-
2-Way	0.25 (6.4)	0700K22	95683-030	Y492-8	0722A6L/H	0760A6L/H	-	-
	0.375 (9.5)	0700K23	95683-030	Y492-8	-	0760A6L/H	-	-

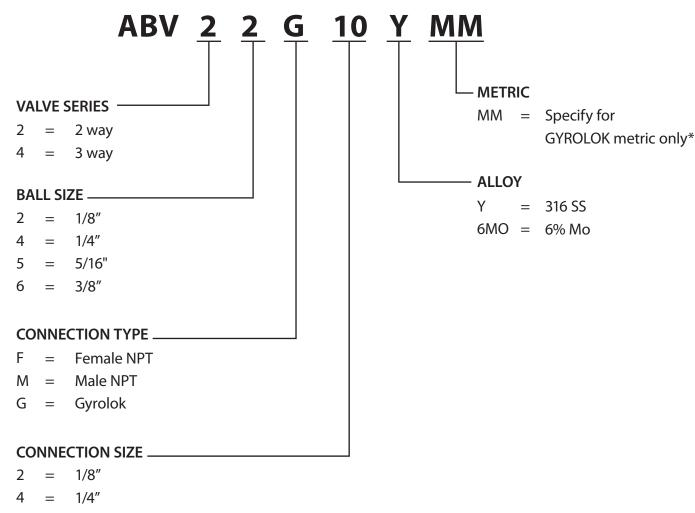




	Air Actuators								
	BALL ORIFICE Inches (mm)	Mounting Kit	Handle	Mounting Nut	Space Saver 90° Spring Return	Space Saver 90° Double Acting	Space Saver 180° Spring Return	Space Saver 180° Double Acting	
	0.125 (3.2)	0700K21	97346-030	99551-103	-	-	0713A6L/H	0750A6L/H	
3-Way	0.25 (6.4)	0700K24	121171-030	Y492-8	-	-	-	0750A6L/H	
	0.316 (8.0)	0700K24	121171-030	Y492-8	-	-	-	0750A6L/H	



#### **HOW TO ORDER CUSTOM OPTIONS**



- 6 = 3/8''
- 8 = 1/2''
- 6 = 6mm Gyrolok
- 8 = 8mm Gyrolok
- 10 = 10mm Gyrolok
- 12 = 12mm Gyrolok

### **COLOR-CODE HANDLES**

Color-coded handles are available for ABV Series valves. Order by the part numbers listed below.

Handle Color	Part Number
Black	Standard
Red	-RED
Blue	-BLU



## **The Small Bore Instrumentation Specialists**



We specialize in small bore instrumentation products up to 2" that deliver benchmark performance quality & safety; provide the broadest array of superior alloy offerings in the market; decades of proven success in a wide range of industries; a roster of "who's who" customers & projects globally; original "Best Solution" engineering & designs; and are focused on continuous improvement in all aspects of our business.







GOLDEN HARBOUR L.L.C. Plot no. 3690251, Al Quoz Ind. Area - 4, P. O. Box 13840, Dubai - U.A.E.

Tel.: +971 4 347 2152 Fax: +971 4 341 6250

Email: sales@goldenharbour.ae

GOLDEN HARBOUR TECHNICAL EQPT. TRDG. IMP. GOLDEN HARBOUR OIL & GAS FZCO

P.O. Box 9392, Musaffah M-37 Abu Dhabi - United Arab Emirates

Tel: +971 2 550 6844 Fax:+971 2 550 6845

E-mail: sales.adh@goldenharbour.ae

P.O. BOX - 13840, RA08 - NB03 Jebel Ali Free Zone, Dubai, U.A.E.

TEL: +971 48876953 FAX: +971 4 887 6993

Email: jafza@goldenharbour.ae

**CRANE INSTRUMENTATION &** SAMPLING Inc. 405 Centura Ct. Spartanburg, SC 29305, USA Tel: 1-864-574-7966 PO Box 4866, Spartanburg, SC 29305-4866 USA

Crane Co., and its subsidiaries cannot accept responsibility for possible errors in catalogues, brochures, other printed materials, and website information. Crane Co. reserves the right to alter its products without notice, including products already on order provided that such alteration can be made without changes being necessary in specifications already agreed. All trademarks in this material are the property of the Crane Co. or its subsidiaries. The Crane and Crane brands logotype (CENTER LINE®, COMPAC-NOZ®, CRANE®, DEPA® & ELRO®, DOPAK®, DUO-CHEK®, FLOWSEAL®, GYROLOK®, GO REGULATOR®, HOKE®, JENKINS®, KROMBACH®, NOZ-CHEK®,  $PACIFIC VALVES^*, RESISTOFLEX^*, REVO^*, SAUNDERS^*, STOCKHAM^*, TEXAS SAMPLING^*, TRIANGLE^*, UNI-CHEK^*, VALVES^*, WTA^*, and TEXAS SAMPLING^*, TRIANGLE^*, UNI-CHEK^*, WTA^*, TRIANGLE^*, UNI-CHEK^*, WTA^*, WT$ XOMOX®) are registered trademarks of Crane Co. All rights reserved.